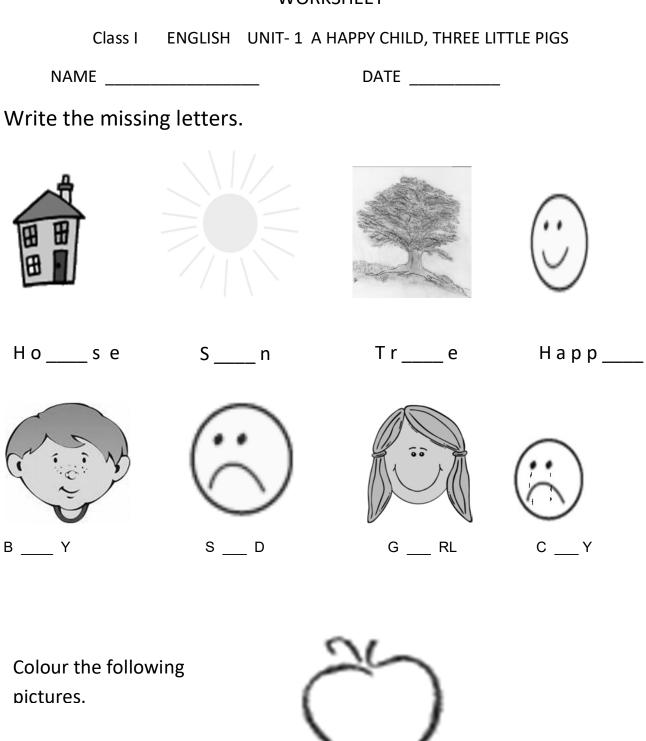

WORKSHEET



Red

•



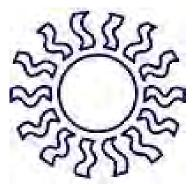


BLUE



GREEN AND BROWN






Orange

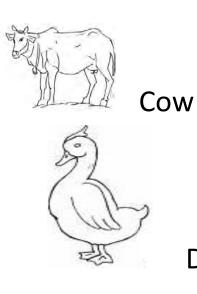
Black

Yellow



Pink

Match the following animals with their young ones.











Calf



Dog



Kitten





Cat





Lamb



Puppy

CIRCLE THE CORRECT SPELLING

- 1. little littil
- 2. happi happy
- 3. laugh lauff
- 4. offen often
- 5. gren green

DRAW YOUR FACE IN THIS CIRCLE

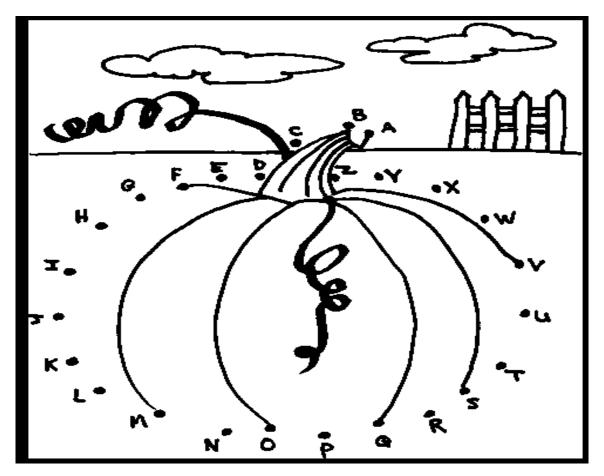
DRAW YOUR HOUSE AND COLOUR IT

WORKSHEET

Class I ENGLISH UNIT- 4 ONCE I SAW A LITTLE BIRD, MITTU AND THE YELLOW MANGO

NAME _____ DATE _____

JOIN THE LETTERS FROM <u>A TO Z</u> AND COLOUR THE PICTURE



SKY - BLUE

PUMPKIN - ORANGE AND YELLOW

GROUND - YELLOW OCHRE GATE - BROWN

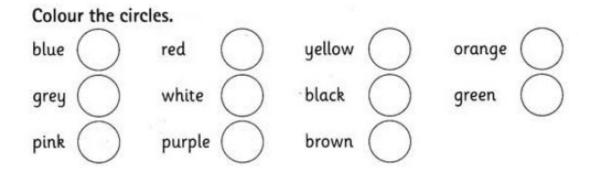
WRITE THE MISSING LETTERS

1.lit le	2. wi dow
3. crid	4. goi <u> g</u>
5. S h o k	6.ta I
7way	8lew

FIND OUT THE COLOURS AND CIRCLE IT.

							¥				
w	h	i	r	s	у	P	U	r	р	I	е
h	a	r	е	t	е	1	0	b	n	w	۷
i	r	t	d	b	T	0	m	е	s	h	е
b	T	U	е	r	1	r	g	h	U	i	s
L	с	g	е	a	. 0	a	x	r	р	t	0
a	U	b	r	0	w	n	g	r	е	е	n
с	р	I	n	k	j	g	r	е	y	t	е
k	b	f	g	t	m	е	1	е	f	a	у

Colours $\rightarrow \downarrow$



WORKSHEET

Class I ENGLISH	UNIT- 4 MITTU AND THE YELLOW MANGO
NAME	DATE
REWRITE THE JUMBLED LE	TTERS
1. ERET	6. TRAPOR
2. ANOGM	7. EKAB
3. AWYA	8. EGERN
4. VECIO	9. LCABK
5. RCWO	10. ELYOLW

MATCH IT AND WRITE THE FULL WORD




CHOOSE THE CORRECT WORD AND FILL IN THE BLANKS.

Pecked beak behind sitting flew mango balloon careful under idea picked burst

Mittu saw a red		It was	5		a
tree. He had an	•	Не		up the	red
balloon. He was		not	to		it.
Не	to the		tree. The	e crow v	vas
	_ on the tree	e. Mittu went		t	the
tree. He	th	e balloon wit	h his red		

COLOUR THE PARROT



WORKSHEET

Class I ENGLISH UNIT-7 A KITE , SUNDARI

NAME _____

DATE _____

CIRCLE THE HIDDEN WORDS GIVEN BELOW

F	Т	R	Т	L	W	1	Ν	D	Ν	В	Q	В	R	Е	Е	Z	Е	Е	W
Y	М	М	Ρ	A	A	U	W	0	0	D	E	N	W	Ρ	E	С	D	R	Q
S	S	Q	J	В	F	S	X	Н	В	G	U	Y	Р	Т	F	A	1	R	K
L	Т	U	۷	N	V	Ρ	U	N	E	Y	0	T	F	0	Е	В	С	A	Ρ
Е	R	J	Ρ	L	R	A	0	С	A	х	F	U	Y	С	U	R	۷	V	N
А	T	Х	F	۷	Q	С	Р	G	U	S	Т	F	L	K	N	Н	Z	Ν	Х
Ρ	N	W	F	K	Z	Е	V	D	Т	J	E	Z	J	Α	Н	Р	0	N	V
Е	G	Н	D	F	Т	W	В	Q	1	J	Ν	E	V	Е	R	Y	0	Ν	Е
D	U	М	Ρ	Ζ	N	U	A	J	F	A	Ρ	Е	S	Ζ	E	Ν	Y	Ρ	N
С	J	W	F	S	Т	J	N	S	U	С	A	С	S	Х	Т	U	N	Е	F
Y	R	J	W	Х	K	Ρ	D	М	L	R	1	Y	Т	U	G	G	Е	D	U
S	L	Ρ	F	Ζ	М	М	Z	I	N	K	G	Ρ	н	0	S	Ν	S	С	V
С	D	М	Q	D	W	Т	D	L	х	S	F	I.	S	В	L	0	W	J	F
۷	E	G	Ζ	В	1	F	J	Е	E	С	Ν	L	Е	S	J	н	X	A	С
G	N	Т	М	۷	S	Y	F	D	F	Н	S	A	G	A	1	Ν	Т	F	P
G	G	S	Ρ	D	H	х	Т	Q	X	L	В	A	R	1	В	G	N	K	В


- 1. leaped
- 2. wind
- 3. beautiful
- 4. often
- 5. string
- 6. ride
- 7. again
- 8. space
- 9. fair

- 10. breeze
- 11. tune
- 12. band
- 13. wooden
- 14. wish
- 15. blow
- 16. everyone
- 17. smiled
- 18. tugged


REWRITE THE JUMBLED WORDS

1. EKTI	11. EUTN	_
2. ODURN	12. WFEL	
3. PUON	13. WNID	_
4. DABN	14. ASSGR	_
5. LBOW	15. TIRNGS	_
6. IHHG	16. NOTEF	
7. WAYA	17. TLIA	
8. SIWH	18. EPCSA	
9. AHYPP	19. IERD	
10. FAIR		

NAME AND COLOUR




OBSERVE THE PICTURES AND MATCH THE GIVEN SENTENCES.





2





3

1


4



5




6



7



8



He is running around the garde This is my new kitten Fluffy. He is jumping on to the table. He is playing with a butterfly. He is sitting on a tree. He is sleeping in his basket.

He is running around the garden. He is drinking milk from his bowl.

He is eating fish on the table.

He is walking along a wall.

WORKSHEET

Class I ENGLISH UNIT- 10 FLYING MA	AN , THE TAILOR AND HIS FRIEND.
------------------------------------	---------------------------------

NAME _____

DATE _____

ARRANGE THE FOLLOWING WORDS IN ALPHABETICAL ORDER.

GOING	ELEPHANT	RIVER	NEEDLE
MOUNTAINS	COLOURFUL	INSTEAD	FLYING
SHIRT	PRICKED	HIGH	TAILOR

1	7	
2.	8	
3	9	-
4.	10	
5	11	_
6	12	

MATCH IT AND WRITE THE FULL WORD.



I. Complete the following sentences using the correct words.

(draw, paint, rainbows, flowers, colours, garden)

1. Anandi was dreaming of _____.

- 2. Anandi loved to ______and _____.
- 3. Anandi ran out to the ______with Milli.
- 4. There were beautiful ______all over the garden.
- 5. Anandi coloured the flowers with the ______ of rainbow.

II. Find the colours of rainbow from the maize and write it down.

R	E	D	L	0	U	D	S	Y	Z
X	Р	Q	R	R	Т	Ι	V	E	S
S	V	Ε	Α	A	A	Ν	Ν	L	U
Τ	Ι	N	D	Ν	B	D	R	L	N
Α	0	L	Ν	G	M	Ι	0	0	Р
R	L	Μ	В	E	R	G	Т	W	Q
S	E	N	0	B	S	0	J	E	N
С	Т	V	G	R	E	E	Ν	Α	B
В	L	U	Ε	Ν	0	0	J	Ι	S
Α	S	D	F	G	Н	J	K	L	Μ

1. _____ 2. ____ 3. ____

4. _____ 5. ____ 6. ____ 7. ____

III. Who am I?

 2. I have seven colours	1. I bring you rain	
 3. I shine in the sky 4. I keep you dry in the rain 		
5. I am a colourful insect.	4. I keep you dry in the rain	
	5. I am a colourful insect	

IV. Answer the following questions using 'Yes' or 'No'.

1. Do you like to play in the rain?

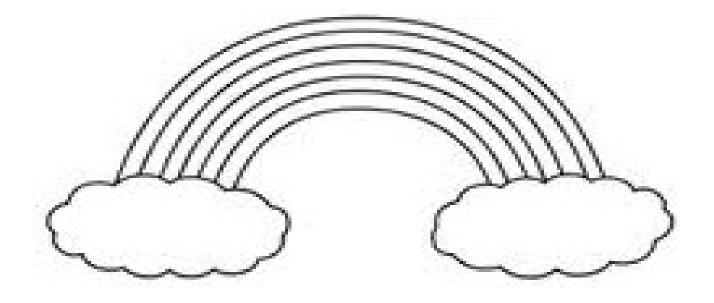
2. Have you seen a rainbow?


3. Do you know your address?

4. Can you swim in the sea?


V. Colour the following rainbow with the colours of rainbow.

V. Colour the following rainbow with the colours of rainbow.





Circle the object which floats on object.



Leaf	Straw	Stone	Stick
Marble			

2. Choose and fill the missing letter.

(a e i o u)

D	_g	Shos	Brst	Rver
	Bnk			
Cr	_	Splsh	Bbble	Wpe
	Shak			

3. Who am I?







- (i) I say bow vow. I am a pet. I am a ______.
- (ii) I have teeth. But, I never bite. I am a ______.
- (iii) I am not a bird. I can fly up. I am a _____.

4. Match the following to make pairs.

(i)	Needle	-	shoe
(ii)	Bat	-	shorts
(iii)	Socks	-	thread
(iv)	Shirt	-	Spoon
(v)	Bowl	-	Ball

WORKSHEET

I. C	fircle the correct word.							
1.	little / little	7.	down /doun					
2.	together / togetrhe	8.	three / threi					
3.	happily / happily		starw / straw					
4.	pigs / pisg		sticks / stecks					
5.	cowld / could	11.	blwo /blow					
6.	woelf/wolf	12.	house / house					
II. 1. T	II. Fill in the blanks.1. There were pigs.							
 Sonu lived in a house of 								
 3 lived in a house of sticks. 								
4	4 lived in a house of bricks.							
5. T	5. The was big and bad.							
6. T	6. The wolf could not blow the house down.							
7. N	Iy school is made of							
, .								
		•••••	•••••••••••••••••••••••••••••••••••••••					